

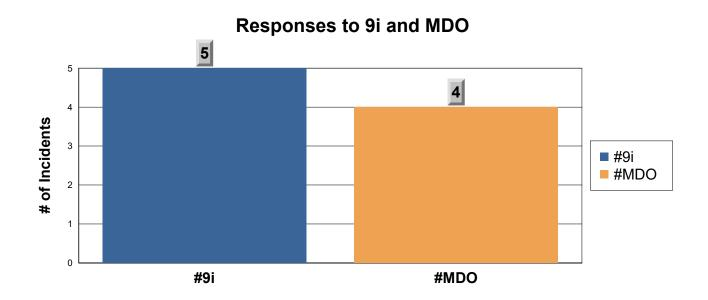
**#PUBLIC ASSIST** 

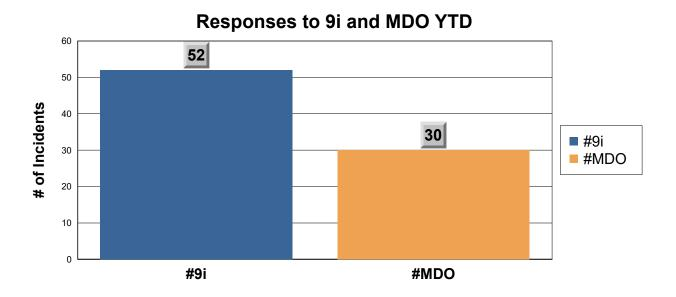
0

#HAZARD

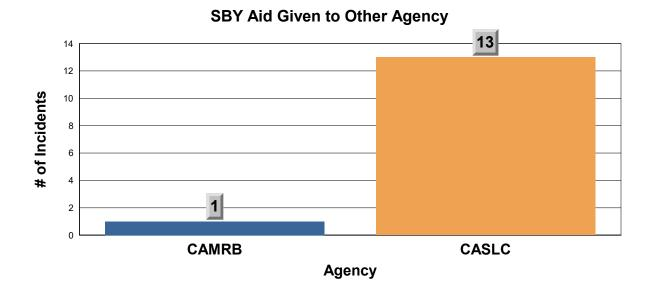
**#RESCUE** 

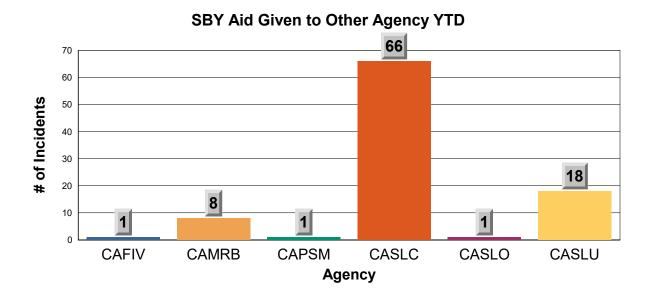
**#OTHER** 



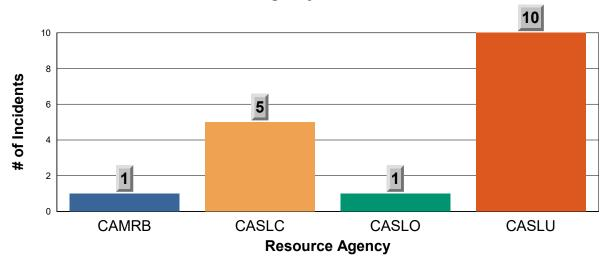


The source of this data is submitted by CAL FIRE through the Computer Aided Dispatch (CAD) system. Total statistics on this report are not final, and may not match any other fire statistics provided by CAL FIRE / San Luis Obispo County Fire. "Station 15" resources include ME15, MS15, BT15.

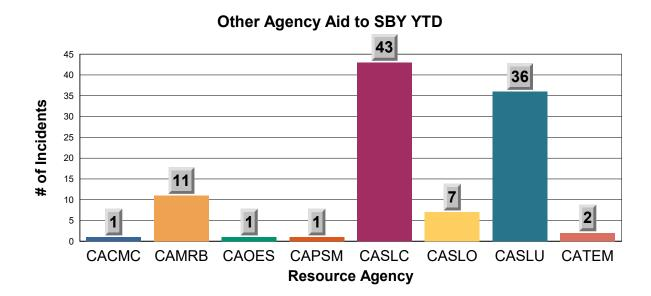


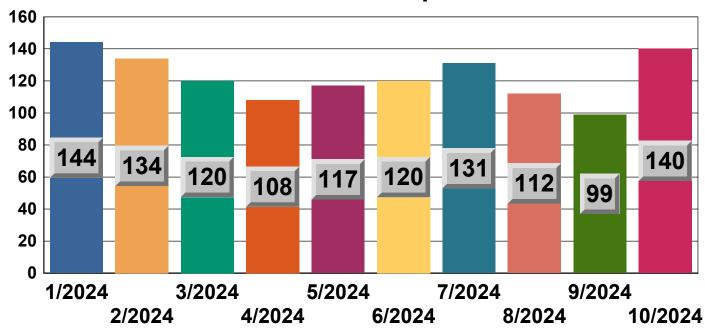


The source of this data is submitted by CAL FIRE through the Computer Aided Dispatch (CAD) system. Total statistics on this report are not final, and may not match any other fire statistics provided by CAL FIRE / San Luis Obispo County Fire. "Station 15" resources include ME15, MS15, BT15.









## **Station 15 Incidents per Month**

**Reference:** 

SBY : SOUTH BAY FIRE STATION OR STATION 15 CASLC : SAN LUIS OBISPO COUNTY FIRE CASLU : CAL FIRE ME15 : MEDIC ENGINE 15 MS15 : MEDIC SQUAD 15 ME215 : MEDIC ENGINE 215 MEDICAL - TC : MEDICAL AID FOR A TRAFFIC COLLISION OR VEHICLE ACCIDENT MEDICAL - LE : MEDICAL AID REQUIRING LAW ENFORCEMENT MEDICAL - CPR : MEDICAL AID REQUIRING CARDIOPULMINARY RESUSCITATION